# **Modern Manufacturing Processes**

Dr. Vikas Gupta Assistant Professor CDLSIET, Panniwala Mota

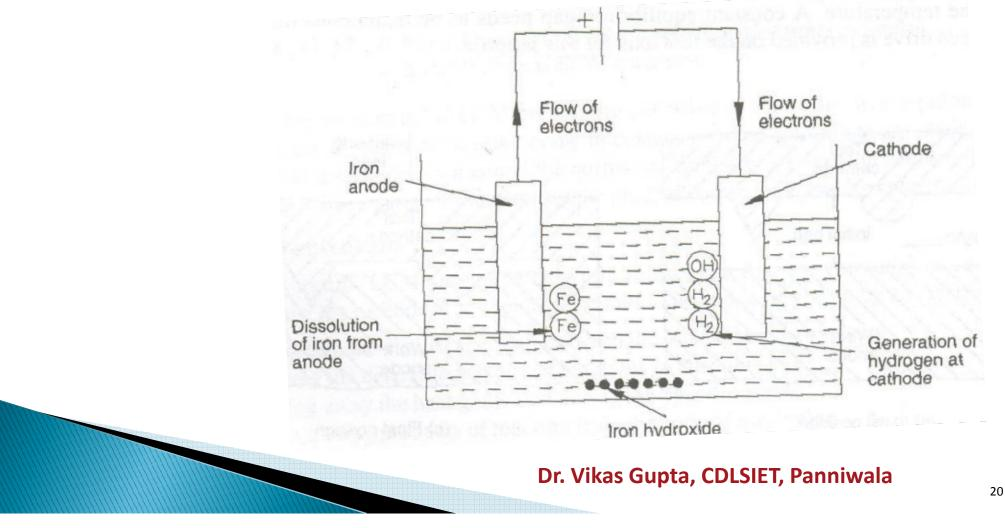
## **OUR CONCERN**

- Unit I:Introduction and Electro Discharge Machining<br/>(EDM)
- Unit II:Electro Chemical Machining (ECM), Electron Beam<br/>Machining (EBM), Electron Beam Welding (EBW),<br/>and Laser beam Welding (LBW)
- Unit III:Ultrasonic Machining (USM), Abrasive JetMachining (AJM), Water Jet Machining (WJM)
- Unit IV: Chemical Machining (CHM), Comparison of Unconventional Machining Processes

## **Electrochemical Machining (E.C.M.)**

•Electrochemical machining (ECM) is an electrolytic material removal process involving a negatively charged shaped electrode (cathode), a conductive fluid (electrolyte), and a conductive workpiece (anode).

•ECM is an electrolytic process and its basis is the phenomenon of electrolysis, whose laws were established by Faraday in 1833.



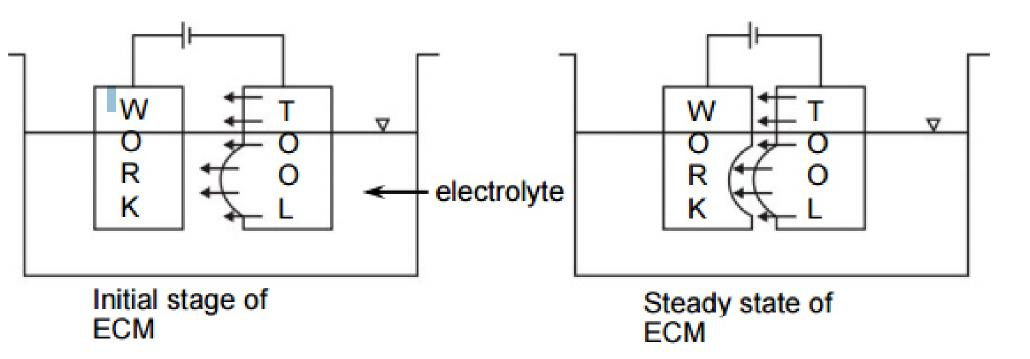
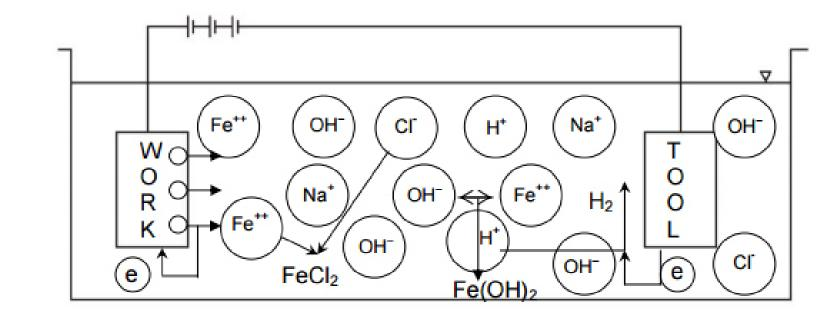
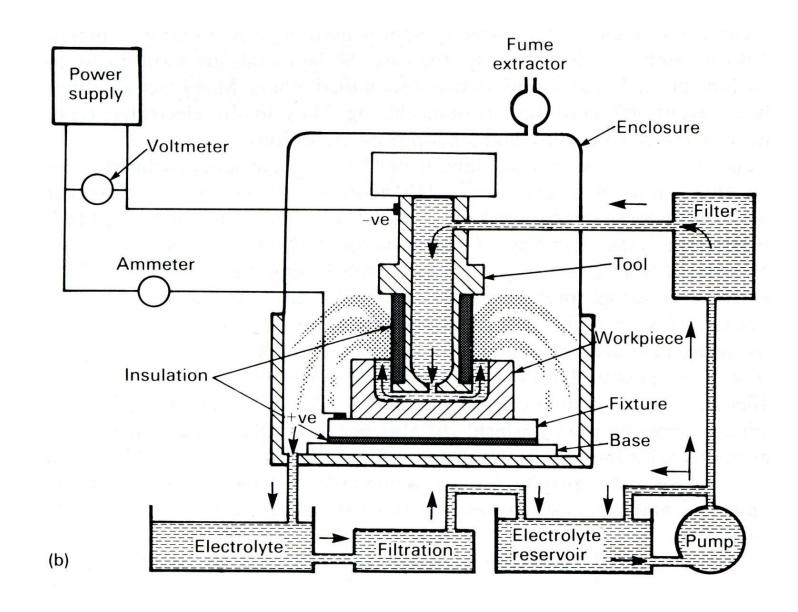


Fig. 1 Schematic principle of Electro Chemical Machining (ECM)



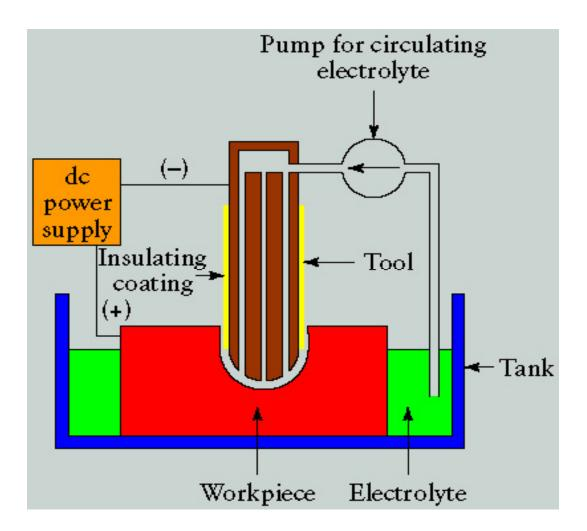


Fe => Fe<sup>+2</sup> +2e<sup>-1</sup> Anode: Cathode:  $H_2O => H^+ + OH^-$ NaCl => Na<sup>+</sup> + Cl<sup>-</sup> **Electrolyte:**  $Fe^{+2} + 4Cl^{-} => 2FeCl_{2}$  $Fe^{+2} + 4OH^{-} => 2Fe(OH)_{2}$ Na<sup>+</sup>+OH<sup>-</sup> => NaOH Dr. Vikas Gupta, CDLSIET, Panniwala



#### Electrochemical Machining (E.C.M.)(cont..)

In the ECM process, the dc power source charges the workpiece positively and charges the tool negatively. As the machine slowly brings the tool and workpiece close together, perhaps to within 0.010 of an inch, the power and electrolyte flow are turned on. Electrons flow across the narrow gap from negative to positive, dissolving the workpiece into the shape as the tool advances into it. The recirculating electrolytic fluid carries away the dissolved material as a metal hydroxide.




### Electrochemical Machining (E.C.M.)(cont..)

•In ECM one employs a cathode electrode shaped to provide the complementary structure in an anode work piece.

•A highly conductive electrolyte stream separates the cutting tool from the work piece, and metal removal is accomplished by passing a dc current of up to 100A/cm<sup>2</sup> through the salt solution cell. As the cathode tool approaches the anode work piece it erodes its complementary shape in it.

•Thus complex shapes may be made from a material such as soft copper and used to produce negative duplicates of it. The process is also called electrochemical sinking.



https://www.youtube.com/watch?v=Ej-GWNPYFVM

https://www.youtube.com/watch?v=ARa983c0XTs



#### Electrochemical Machining (E.C.M.)(cont..)

#### **Material Removal Rate (MRR):**


According to Faraday's first law of electrolysis, mass of ion liberated by the substance,

#### M = ZIt

Where, I = current flowing through the electrolytic cell

t= time in sec

Z=ECE= constant known as the electro- chemical equivalent of the substance.



<u>Material removal rate (MRR) in ECM:</u> material removal takes place due to atomic dissolution of work material, governed by Faraday's laws.

The first law of Faraday states that the amount of electrochemical dissolution or deposition is proportional to amount of charge passed through the electrochemical cell, which is expressed as:  $m \propto Q$ ,

where m = mass of material dissolved or deposited , Q = amount of charge passed

The second law states that the amount of material deposited or dissolved further depends on Electrochemical Equivalence (ECE) of the material that is again the ratio atomic weight and valancy. Here A=M

$$m \alpha ECE \alpha \frac{A}{\nu}$$
Thus m  $\alpha \frac{QA}{\nu}$ 
where F = Faraday's constant
= 96500 coulombs
$$\therefore m = \frac{ItA}{F\nu}$$

Now,

$$MRR = \frac{\text{Volume removed}}{\text{Time taken}} = \frac{m/\rho}{t} = \frac{m}{\rho t}$$
$$\Rightarrow MRR = \frac{\left(\frac{ItM}{F\nu}\right)}{\rho t} = \frac{IM}{F\rho \nu}$$
$$\Rightarrow MRR = \frac{IM}{F\rho \nu}$$

where,  $I = \text{current}, \rho = \text{density}$ 

Let us assume there are 'n' elements in an alloy. The atomic weights are given as  $M_i$  ( $M_1$ ,  $M_2$ ,... $M_n$ ) with valency during electrochemical dissolution as  $v_i$  ( $v_1$ ,  $v_2$ ,... $v_n$ ). The weight percentages of different elements are  $x_i$  ( $x_1$ ,  $x_2$ ,... $x_n$ ).

Now for passing a current of I for a time t, the mass of material dissolved for any element 'i' is given by

$$m_i = \frac{V_a \rho x_i}{100}$$
  
Dr. Vikas Gupta, CDLSIET, Panniwala

where  $V_a$  is the total volume of alloy dissolved. Each element present in the alloy takes a certain amount of charge to dissolve.

$$m_{i} = \frac{Q_{i}M_{i}}{Fv_{i}}$$

$$\Rightarrow Q_{i} = \frac{Fv_{i}m_{i}}{M_{i}}$$

$$\Rightarrow Q_{i} = \frac{Fv_{i}(V_{a}\rho x_{i}/100)}{M_{i}}$$

$$\Rightarrow Q_{i} = \frac{FV_{a}\rho x_{i}v_{i}}{100M_{i}}$$

The total charge  $(Q_T)$  passed is the algebraic sum of charge passed of individual elements in the alloy. So, we can write,

$$Q_T = It = \sum_{i=1}^n Q_i$$
  
Dr. Vikas Gupta, CDLSIET, Panniwala

$$\Rightarrow Q_T = It = \sum_{i=1}^n \frac{FV_a \rho x_i v_i}{100M_i} = V_a \rho F \sum_{i=1}^n \frac{x_i v_i}{100M_i}$$
$$\Rightarrow It = V_a \rho F \sum_{i=1}^n \frac{x_i v_i}{100M_i}$$
$$\Rightarrow V_a = \frac{It}{\rho F \sum_{i=1}^n \frac{x_i v_i}{100M_i}}$$
Now,  $MRR = \frac{\text{Total volume Dissolved}}{\text{Total time}} = \frac{V_a}{t}$ 
$$\frac{It}{\rho F \sum_{i=1}^n \frac{x_i v_i}{100M_i}} = \frac{I}{\rho F \sum_{i=1}^n \frac{x_i v_i}{100M_i}}$$

Thus, Volumetric Material Removal Rate (MRR) for an alloy with 'n' elements by Electrochemical Machining is given by:

$$MRR = \frac{100}{\rho F} \frac{I}{\sum_{i=1}^{n} \frac{x_i v_i}{M_i}}$$

#### **Principle:**

•Based on the principle of Faraday's law of electrolysis.

#### **Characteristic:**

- Small gap between tool and work-piece ( $\approx 0.5$ mm).
- Wok-piece stationary, feed by tool.
- Electrolyte: Aqueous solution of common salt, dilute acid.
- Pressure of electrolyte  $\approx 14 \text{ kg/cm}^2$
- Velocity of electrolyte = 30 to 60 m/sec.
- Temperature of electrolyte =  $25 \text{ to} 60^{\circ}\text{C}$ .
- Voltage of electrolyte = 5 to 15V

## **ECM: Advantages**

•Components are not subject to either thermal or mechanical stress.

•There is no tool wear in ECM.

•Non-rigid and open work pieces can be machined easily as there is no contact between the tool and work piece.

•Complex geometrical shapes can be machined repeatedly and accurately.

•ECM is a time saving process when compared with conventional machining

•During drilling, deep holes can be made or several holes at once.

•Fragile parts which cannot take more loads and also brittle material which tend to develop cracks during machining can be machined easily in ECM

•Surface finishes of  $25 \ \mu$  in. can be achieved in ECM

### **ECM: Disadvantages**

- Keeping the solution conductivity constant.
- More expensive than conventional machining.
- Need more area for installation.
- Electrolytes may destroy the equipment.
- Not environmentally friendly (sludge and other waste)
- High energy consumption.
- Chemical attack by electrolytes.
- The danger of a burn in the case of a short circuit between the positive and negative leads.
- $\circ$  The danger of a fire damp explosion.
  - Material has to be electrically conductive

## **ECM Applications**

•The most common application of ECM is high accuracy duplication. Because there is no tool wear, it can be used repeatedly with a high degree of accuracy.

- It is also used to make cavities and holes in various products.
- It is commonly used on thin walled, easily deformable and brittle material because they would probably develop cracks with conventional machining.

## **Products**


•The two most common products of ECM are turbine/compressor blades and rifle barrels. Each of those parts require machining of extremely hard metals with certain mechanical specifications

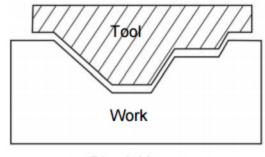
•Some of these mechanical characteristics achieved by ECM are:

\*Stress free grooves.

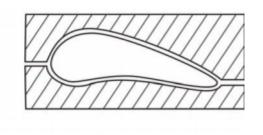
\*Any groove geometry.

- \*Any conductive metal can be machined.
- \*Repeatable accuracy of 0.0005".
- \*High surface finish.
- \*Fast cycle time.

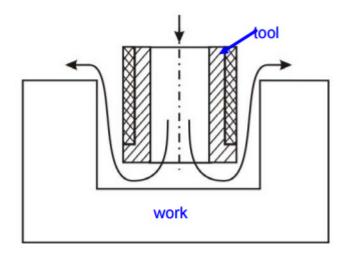




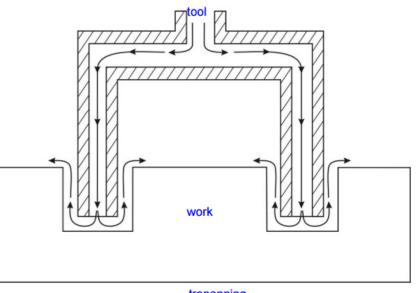
Die sinking



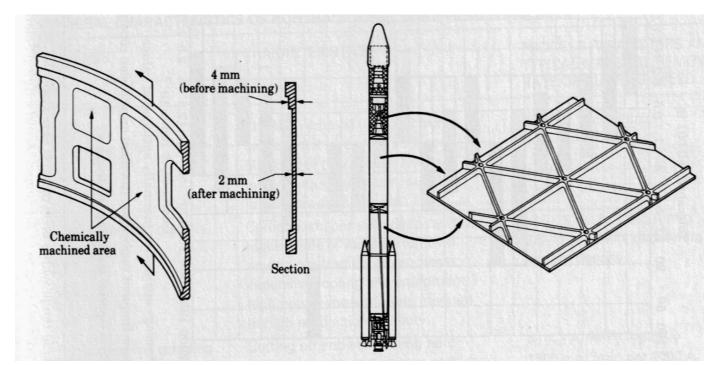
3D profiling



(drilling)



trepanning







## **Function of Electrolyte in ECM:**

•Completes the electric circuit between tool and work piece.

- •Allows desirable machining to occur.
- •Carries away products of reaction from the zone of machining.
- •Carries away heat generated during chemical reactions.

## **Properties of Electrolyte For ECM:**

•High electrical conductivity.

- •Chemical stability.
- •High specific heat and low viscosity.

